

DATASHEET

PTX200SH

PAN&TILT positioning unit -Single Headmade of AISI 316L stainless steel

- Sturdy AISI 316L stainless steel construction
- 'Top mount' system
- Analog and IP ready
- IP66/IP67 weatherproof rating
- Easy installation



Pan & tilt unit made of AISI 316L stainless steel

The **PTX200SH** P&T unit is made of sturdy AISI 316L stainless steel with electropolishing treatment, that makes the product high resistant and suitable for marine and/or aggressive environments. Some of its peculiar features are: the high speed of both horizontal and vertical movements (up to 50°/sec), the maximum precision and the connection versatility. This P&T unit is ready to be connected to both analog and IP cameras; in the latter case, all the PELCO-D protocol commands are sent to the camera that has to be ONVIF-S compliant.

PTX200SH P&T unit is equipped with wiper and the exclusive *PTZ Controller* software, that allows the management and configuration of all the presets, in order to obtain the best system performance.

There is a wide range of washer tanks with integrated pump and several delivery head options available, in addition to other accessories: wall bracket, pole adaptor, corner adaptor, etc

GLOBAL PROOF reserves the right to change specifications and technical features without notice; weights and dimensions are indicative.

rev. 1819



CCTV EQUIPMENT

DATASHEET

TECHNICAL DATA

GENERAL	
Material	AISI 316L stainless steel
Finishing	electropolishing
Horiz. movement (Pan)	360° (continuous rotation)
Vert. movement (Tilt)	180° (+/- 90°)
Electronically adjustable speed	Pan: 0 < 50°/s
	Tilt: 0 < 50°/s
Max. precision	+/- 0,1°
Operating temperature	from -30°C to +60°C (from -22°F to +144°F) (with heater ON)
Weatherproof rating	IP66/IP67
Cable entry	no.3 M16x1,5 metal cable glands
	no.1 M25x1,5 metal cable gland
Dimensions	(see technical drawings on the next page)
Material	25Kg. (without the camera)

ELECTRICAL	
Power	220/240Vac 50/60Hz - 0,5A
	110/120Vac 50/60Hz - 1,1A
	24Vac 50/60Hz -5A
Consumption	100W max. 20W typical (with P&T unit ON)
	PTX200SH single head with heater ON: max. 60W

CONNECTION INTERFACE		
Compatible with IP cameras with RS485 serial port and Onvif profile S communication protocol.		
Serial interface	RS485 with Pelco D protocol	
Ethernet interface	Ethernet 10/100 Base-T (8 wires)	
	BNC connector (as an alternative)	
Input alarm	1 input (10-35Vdc)	
Output alarm	1 open collector output (max. 35Vdc – 0,5A)	

ACCESSORIES	
ST200	wall bracket
SP/CB	pole mount adapter
SA/CB	corner mount adapter
WTP5	5 I washer tank 5 m, 11 m or 19 m delivery head (depending on the model)
WTP25	25 I washer tank 5 m, 11 m or 19 m delivery head (depending on the model)

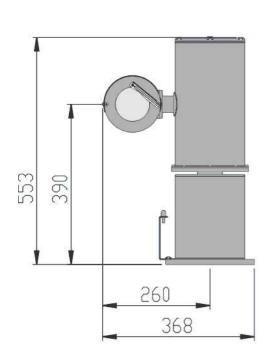
GLOBAL PROOF reserves the right to change specifications and technical features without notice; weights and dimensions are indicative.

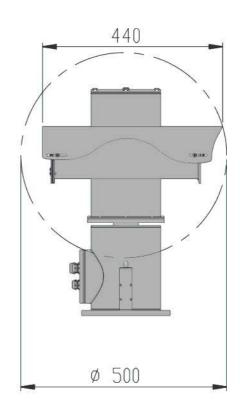


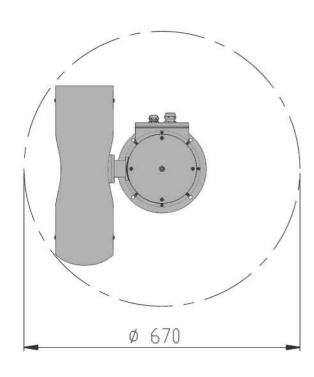


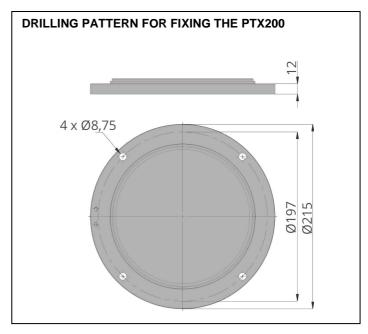
DATASHEET

TECHNICAL DRAWINGS









All the dimensions are expressed in millimeters.

 ${\it GLOBAL\ PROOF\ reserves\ the\ right\ to\ change\ specifications\ and\ technical\ features\ without\ notice;\ weights\ and\ dimensions\ are\ indicative.}$

rev. 1819